AOSIF MTU Series Product introduction









Model AM3162 Generator set 2875KVA/2300KW

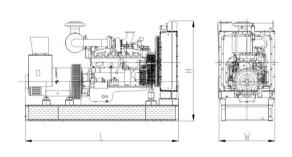


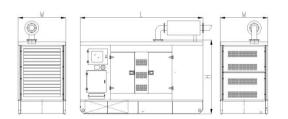


| General Performance Data | | | | |
|--------------------------|----------------|---------------------|--------------|-------------|
| Prime Power | 2875KVA/2300KW | Engine | Brand | MTU |
| Stand by Power | 3162KVA/2530KW | | Model | 20V4000G14S |
| Frequency/Speed | 60Hz/1800rpm | Control module | Deepsea 6120 | |
| Rated Power Factor(cosφ) | 0.8 | Rated Current | 3458A | |
| Standard Voltage | 277V/480V | Capacity of Breaker | 4000A | |
| Phases | 3 | Starting Voltage | DC: | 24V |

| Fuel consumption | | | |
|------------------|-----------------------|----------------|--|
| Rated output | Fuel consumption rate | | |
| 100%Standby | 202 g/KW.h | 658 L/h | |
| 100%Prime | 203 g/KW.h | 601L/h | |
| 75%Prime | 208g/KW.h | 462 L/h | |
| 50%Prime | 221g/KW.h | 327 L/h | |
| 25%Prime | 260g/KW.h | 192 L/h | |

| Standards followed | | | |
|--------------------|----------|--|--|
| ISO9001 | ISO14001 | | |
| ISO8528 | ISO12100 | | |
| ISO13849 | EN12601 | | |
| GB12786 | GB/T2820 | | |
| IEC60034 | IEC60204 | | |
| CE | RETIE | | |





| Dimensions and Weights | | | |
|---------------------------|-------|--------|--|
| Туре | Open | Silent | |
| Length(mm) | 7650 | 8800 | |
| Width(mm) | 2560 | 2850 | |
| Height(mm) | 2720 | 3100 | |
| Weight(kg) | 18750 | 22400 | |
| Base fuel tank volume (L) | N/A | N/A | |



Engine specification

| Basic parameter | |
|---|----------------------------------|
| Manufacturer | MTU |
| Model | 20V4000G14S |
| No. of cylinder | 20 |
| Туре | 4 cycle, 90°Vee |
| Prime Power | 2490kw /3320HP |
| Standby Power | 2739kw /3652HP |
| Induction system | Turbocharged and Water cooled |
| Governor | ECM |
| Bore x Stroke | 170x210mm |
| Displacement | 95.4L |
| Compression ratio | 16.4 : 1 |
| Oil Capacity(Total) | 390L |
| Coolant Capacity(Engine only) | 205L |
| Cranking Motor Voltage DC24V | |
| Fuel System | |
| Fuel pressure at fuel feed connection, min. | -0.1bar |
| Fuel pressure at fuel feed connection, max. | +1.5bar |
| Lubrication system | |
| Oil Pressure | |
| Lube oil pressure before engine, alarm | 3.9bar |
| Lube oil pressure before engine, shutdown | 3.6bar |
| Max. allowable oil temperature | 101℃ |
| Oil Pan capacity - Low/High | 245/340L |
| Total system capacity | 390L |

| Combustion Air | |
|---|----------|
| Charge-air pressure before cylinder - CP | 2.8bar |
| Charge-air pressure before cylinder - FSP | 3.1bar |
| Combustion air volume flow - CP | 3.6m³/s |
| Combustion air volume flow - FSP | 3.8 m³/s |
| Exhaust system | |
| Exhaust volume flow | 8.7m³/s |
| Standard exhaust pipe diameter | 251mm |
| | |

| Cooling system | |
|--|--------|
| Coolant capacity | |
| Engine only | 205L |
| Total system | 546L |
| Cooling equipment: operating pressure | 2.5bar |
| Coolant temperature | 100 ℃ |
| Coolant temperature after engine, alarm | 102℃ |
| Coolant temperature after engine, shutdown | 104℃ |

| Electric system | |
|--|---------|
| Min. recommended battery capacity (24V) | |
| Starter, rated power | 2X7.5KW |
| Starter, rated voltage | 24V |
| Starter, power requirement max. | 1450A |
| Starter, power requirement at firing speed | 1300A |
| Start attempt duration, max. | 30S |

| Alternator specification | | | |
|--------------------------|------|-------------------|---------------------|
| Phases | 3 | Coating | Vacuum impregnation |
| Poles | 4 | Insulation class | Н |
| Power factor(cosφ) | 0.8 | Protection | IP23 |
| Winding connection | Star | Excitation system | Self-excited |
| Winding pitch | 2/3 | Bearing | Single Bearing |
| Voltage regulator type | AVR | Coupling | Flexible disc |




Control system Introduction

Deepsea 6120 Auto start & auto mains failure control panel

Deepsea 6120 is an auto mains failure controller for single generator, it can monitor and protect the generator working all the time. it has a LCD display which clearly shows the status of the engine. this controller include seven inputs and six outputs. This controller can also be programmed using the front panel or by using DSE configuration Suite PC software



- ①Emergency stop button
- ②Power switch
- ③Power indicator
- Operation buttons
- **⑤LCD** display



- **6** Voltage and frequency trimmer

(7)Governor

®Charger

Key Features:

- Auto start/stop, load transfer and alarming of generator
- Remote start on or off load
- With hierarchical loading function
- Multiple start/stop cycles can be preset
- 3 phase generator and mains voltage monitoring.
- Generator/load power detection(kW, kVA, kVAr PF)
- Overload protection (kW)
- Load current monitoring and protection
- Engine speed protection
- Engine pre-heat
- Engine start idle & stop idle
- Battery voltage monitoring
- Start under the low battery
- 4 active outputs
- 4 digital inputs and 3 analogue inputs.
- 6 Custom digital input
- 6 outputs(4 configurable on magnetic pick-up,
 6 configurable on Canbus version)
- DSE2130,DSE2157,DSE2548 expansion module can be connected
- Support 0-10V or 4-20mA oil pressure sensor

Main features:

- Multi language display
- Mains failure self starting
- The running time of the engine can be recorded to facilitate the maintenance and repair of the unit
- User-friendly set-up and button layout
- LCD display can display multiple parameters at the same time
- Support EFI engine
- IP65 rating (with optional gasket)
- PC and front panel configuration
- 100 event records
- Data recording and trend analysis

Protection:

- Two sets of protection parameters can be preset
- Normal alarm, electrical trip and shutdown alarm can be set to effectively monitor the engine speed,oil pressure, water temperature and oil level, as well as the frequency, voltage, current and power of the alternator, for complete engine/alternator protection
- Low Oil Pressure
- High water Temperature
- High voltage and low voltage
- Overspeed
- Emergency stop
- Fail to start



AOSIF Soundproof Canopy Introduction:

Standard Type:

- The arc angle structure makes the appearance beautiful and not easy to bump
- High quality coating powder, chemical surface treatment & 100-120um coating thickness greatly improving the anticorrosion and anti rust level
- Stainless steel hinge & door lock are beautiful and anti-rust
- 2.0mm cold rolled plate used makes the body more solid
- The bottom forklift and loading port design enables easy loading and unloading
- The drainage outlets are all connected to the outside for easy operation

- The sufficient air in & out design ensure long-term and stable operation of the unit
- Isolation net is designed for air inlet, exhaust outlet and muffler outlet to prevent objects from entering the unit
- High density foam used inside effectively reduces noise
- Ceiling Lighting is equipped for easy operation
- The built-in base fuel tank with fuel filler set on the shell facilitates refueling
- Models above medium power range are designed with top hoisting mechanism to facilitate transportation of the unit.

Imitated container type:

- The shell is made of 3.0mm hot rolled steel plate so as to withstand the lifting capacity of 15-ton without deformation
- The switch cabinet and control panel are respectively set on both sides of the shell for easy maintenance & operation
- The shell looks similar to standard container, and can be loaded into 40HQ container for transportation, which is convenient for shipping
- The lifting eye holes are designed on the top same as the standard container for easy handling
- High density foam used inside effectively reduces noise
- The built-in base fuel tank with fuel filler set on the shell facilitates refueling
- Double emergency stop button set on different surfaces enables quick response to operation requirements

- The shell base is independent from the unit with 3mm thick checkered steel plate floor, which is beautiful & antiskid, and is convenient for overhaul & maintenance of the unit
- The door handle, lock and hinge are all made of stainless steel to avoid rusting
- The air out louver made of the mesh plate with podwer coating and pasted with high-density glass fiber is beautiful and not easy to rust, and can further reduce the noise
- Isolation net is designed for air inlet, exhaust outlet and muffler outlet to prevent objects from entering the unit
- The sufficient air in & out design ensure long-term and stable operation of the unit
- The drainage outlets are all connected to the outside for easy operation
- Ceiling Lighting is equipped for easy operation

Standard container type:

- \bullet Can be shipped on board directly during transportation
- The mesh plate with podwer coating and inner pasted with high-density glass fiber is installed inside the shell, which is beautiful and anti-rust, and can further reduce the noise
- 3mm thick checkered steel plate floor is beautiful & antiskid, and is convenient for overhaul & maintenance of the unit
- Double emergency stop button set on different surfaces enables quick response to operation requirements
- The independent daily fuel tank can be designed to put inside to meet requirements of continuous operation
- The fuel filler is set on the shell to facilitate refueling

- The switch cabinet and control panel are respectively set on both sides of the shell for easy maintenance & operation
- The air in & out louver made of the mesh plate with podwer coating and pasted with high-density glass fiber is beautiful and not easy to rust, and can further reduce the noise
- Isolation net is designed for air inlet, exhaust outlet and muffler outlet to prevent objects from entering the unit
- The sufficient air in & out design ensure long-term and stable operation of the unit
- The drainage outlets are all connected to the outside for easy operation
- Ceiling Lighting is equipped for easy operation















Decomposition diagram introduction of AOSIF Typical Canopy



Standard supply scope:



- ① Engine
- ② AC Alternator
- ③ Cooling Radiator
- 4 Auto Start Control Panel
- S Main Ciruit Breaker
- 6 Built in Shock Pad
- High Strength Frame
- Exhaust silencer
- Bellow
- Starting battery

Optional supply scope:

| Genset | Engine | Alternator | Control system |
|---|---|--|---|
| Tool box Base fuel tank External daily fuel tank Trailer | Fuel heaterFuel and water separator | Temp. detector for winding and bearing PMG Antirust, mildew and salt fog treatment Anti condensation heater | ATSSynchronization SystemAdjustable earth relay |
| Breaker | Fuel system | Lub-oil system | Cooling system |
| ABBSchneider | Low fuel level alarmAuto Fuel PumpT Vlave | Lub oil heaterTempsensorOil drain Pump | • Elec.coolant Heater |



Our Promises

- AOSIF Engineering provides a full line of brand new and high quality products.
- Each unit passes strictly loading test in factory before shipment.
- Quality Warranty is provided strictly in accordance with warranty terms.
- Three level service guarantee: Aosif dealers, Service outlets of engine/alternator manufacturers, Aosif service team.



XIAMEN AOSIF ENGINEERING LTD.

Marketing Center: Unit 1001,No.1 of Cheng Yi North Street,Software Park Phase III ,Xiamen ,China; Factory: No.1088 Tangbian, Changtai Economic Development Zone, Zhangzhou,Fujian,China.

Website: www.aosif.com









You may get more information from our official account.

Specifications are subject to change without notice.